

# PRUlink bond fund

(all data as at 30 June 2017 unless otherwise stated)

# **FUND DETAILS**

Launch Date 24 September 2002
Manager Eastspring Investments
(Singapore) Limited
Fund Size PHP 19.90 billion
Fund Currency Philippine Peso
Risk Classification of Diversified

Investment

Financial Year End 31<sup>st</sup> December

# **FUND FEES & CHARGES**

Annual Management Fee 1.53% p.a

# HIGHEST & LOWEST UNIT PRICE ACHIEVED

 Initial
 (24 Sep 02)
 1.00000

 Highest (11 Aug 16)
 2.80424

 Lowest (24 Sep 02)
 1.00000

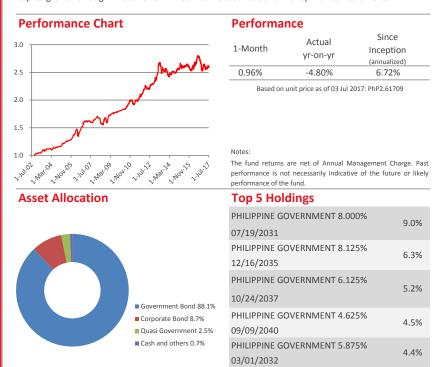
# **Fund Fact Sheet**

June 2017

The Fund Fact Sheet provides general information concerning the underlying funds of Pru Life UK's unit-linked policies. It is issued by Eastspring Investments (Singapore) Limited, Pru Life UK's fund manager for unit-linked policies and is not intended to serve as individual investment advice.

# **Fund Objective**

The fund seeks to achieve an optimal level of income in the medium term together with long-term capital growth through investments in fixed income securities and money market instruments.



# **Fund Manager's Commentary**

In June, the Philippine domestic government bond market (represented by the Markit iBoxx Philippine Local Bond Index) reported a return of 0.98%, an increase from May's return of 0.54%.

Despite broadly higher global interest rates during the month, the Philippine domestic government bond market fared relatively well with moderate declines seen in longer-dated government bond yields. Over the month, the 10-year government bond yield declined by 8 bps to 4.64%. During the month, Philippine central bank, Bangko Sentral ng Pilipinas (BSP), kept its policy rate unchanged at 3.0%. However, the central bank maintained that inflationary pressures remained manageable and lowered its inflation expectation from 3.4% to 3.1% for 2017. Auctions of the 10-year and 20-year government bonds held during the month were also well received on the back of strong investor demand.

Other economic data released during the month continued to point broad resilience in the Philippine economy. The Nikkei Philippines Manufacturing Purchasing Managers' Index, or PMI, rose to 54.3 in May, up from 53.3 in April. Export growth in the Philippine also remained robust rising by 12.1% YoY in April on the back of strength of electronics and agriculture-related shipments. This was, however, slower than the 21% YoY growth seen in the previous month. Over the same period, imports unexpectedly fell by 0.1% YoY, contributing to a narrowing of trade deficit in April. Overseas remittances were also lower in April, declining by 5.2%. However, cumulative personal remittances from January-April still registered a growth of 4.7% from the same period last year.

On a gross basis, the Fund returned 1.09%, outperforming the benchmark by 11 bps. Net of fees, the Fund returned 0.96%. Government bonds rallied in the month. The fund outperformed due to its positions in select bond issues, which outperformed in the month.

In June, we continued to add to long-end positions selectively. Fundamentally, we still view Philippines' growth to be strong and robust. Inflation figures have printed below expectations in recent months, and going forward, inflation is well expected to remain in BSP's target range. As such, we do not expect any policy changes in the near term and will continue to maintain a slight duration overweight.

# PRU LIFE U.K.

# PRUlink managed fund

(all data as at 30 June 2017 unless otherwise stated)

# **FUND DETAILS**

Launch Date 24 September 2002
Manager Eastspring Investments
(Singapore) Limited
Fund Size PHP 6.99 billion
Fund Currency Philippine Peso
Risk Classification of Diversified

Investment

Financial Year End 31<sup>st</sup> December

# **FUND FEES & CHARGES**

Annual Management Fee 1.79% p.a

# HIGHEST & LOWEST UNIT PRICE

# **ACHIEVED**

Initial (24 Sep 02) 1.00000 Highest (11 Aug 16) 3.34119 Lowest (23 Oct 02) 0.99568

# **Fund Fact Sheet**

# June 2017

The Fund Fact Sheet provides general information concerning the underlying funds of Pru Life UK's unit-linked policies. It is issued by Eastspring Investments (Singapore) Limited, Pru Life UK's fund manager for unit-linked policies and is not intended to serve as individual investment advice.

# **Fund Objective**

The fund seeks to optimize medium to long-term capital and income growth through investment in fixed income securities, money market instruments and shares of stocks listed in the Philippine Stock Exchange.

# **Performance Chart**



## Performance

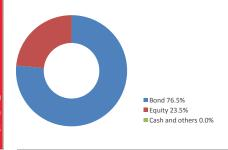
|  | 1-Month | Actual    | Since        |
|--|---------|-----------|--------------|
|  |         | yr-on-yr  | Inception    |
|  |         | yı-Oii-yi | (annualized) |
|  | 0.80%   | -3.30%    | 8.09%        |

Based on unit price as of 03 Jul 2017; PhP3.15871

### Notes:

- 1. The fund returns are net of Annual Management Charge. Past performance is not necessarily indicative of the future or likely performance of the fund.
- The Peso Bond Fund and Equity Fund have served as underlying funds of the Managed and Growth Funds prior to the funds' launch date.

# **Asset Allocation**



# **Fund Manager's Commentary**

Returns from local government bonds were positive for the month as a whole, while equities were very mildly positive (PSEi Index). Net foreign inflows stood at US\$386 million in June, with investor sentiment buoyant on a proposed tax reform and subsiding nervousness surrounding President Rodrigo Duterte. On the monetary policy front, the central bank kept policy rate steady at 3%. It also forecasts a current account deficit of US\$600m for the full year, a reversal from the earlier projected surplus of US\$800m. This would be the first current account deficit since 2002.

Since June last year, we have been highlighting the improvement in cyclical and earnings momentum globally amid a backdrop of continued monetary accommodation, which has supported Equities and Credit outperformance. As such, we have been overweight Equities as the cyclical recovery theme reasserts itself over negative geopolitical uncertainty.

However, the slowing global economic growth momentum and fading earnings optimism have increased the odds of a soft patch in economic activity over the next few months. Furthermore, the impact of the Fed's balance sheet reduction program raises monetary policy uncertainty at the margin.

We have observed over the past month, 1) The Value equity style has underperformed across most regions, 2) US yield curves are flattening due to falling inflation expectations, 3) The oil price appears to have relapsed on the downside as US inventories continue to surprise on the upside. We are monitoring these signals closely to reassess our asset allocation positions.

However, given that domestic equity valuations are less demanding compared to the past few years, coupled with positive growth momentum domestically and globally, the fund manager favours domestic equities over domestic bonds.



# PRUlink US dollar bond fund

all data as at 30 June 2017 unless otherwise stated)

## **FUND DETAILS**

Launch Date 03 June 2003

Manager Eastspring Investments
(Singapore) Limited

Fund Size USD 0.19 billion

Fund Currency US Dollar

Risk Classification of Diversified

Investment

Financial Year End 31<sup>st</sup> December

# **FUND FEES & CHARGES**

Annual Management Fee 1.53% p.a

# HIGHEST & LOWEST UNIT PRICE

# **ACHIEVED**

 Initial
 (03 Jun 03)
 1.00000

 Highest (12 Jul 16)
 2.6872

 Lowest (05 Aug 03)
 0.96080

# **Fund Fact Sheet**

# **June 2017**

6.85%

The Fund Fact Sheet provides general information concerning the underlying funds of Pru Life UK's unit-linked policies. It is issued by Eastspring Investments (Singapore) Limited, Pru Life UK's fund manager for unit-linked policies and is not intended to serve as individual investment advice.

# **Fund Objective**

The fund seeks to achieve an optimal level of income in the medium term together with long-term capital growth through investments in fixed income securities denominated in USD.



# Performance 1-Month Actual Since Inception (annualized)

-2.88%

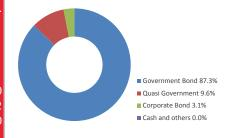
Based on unit price as of 03 Jul 2017: USD2.5447

#### Notes:

0.87%

The fund returns are net of Annual Management Charge. Past performance is not necessarily indicative of the future or likely performance of the fund.

## Asset Allocation



# **Top 5 Holdings**

| •                                   |        |
|-------------------------------------|--------|
| REPUBLIC OF THE PHILIPPINES 7.75%   | 10.4%  |
| 01/14/2031                          |        |
| REPUBLIC OF THE PHILIPPINES 6.375%  | 10.2%  |
| 10/23/2034                          | 10.276 |
| REPUBLIC OF THE PHILIPPINES 9.5%    |        |
| 02/02/2030                          | 9.6%   |
| . , . ,                             |        |
| REPUBLIC OF THE PHILIPPINES 10.625% | 7.9%   |
| 03/16/2025                          | 7.570  |
| REPUBLIC OF THE PHILIPPINES 3.95%   | 7.0%   |
| 01/20/2040                          | 7.0%   |
|                                     |        |

# **Fund Manager's Commentary**

In June, the Philippine USD sovereign bonds as represented by JPMorgan EMBI Global Philippines Index, made a positive return of 0.86%.

Over the month, higher US interest rates were seen with the 5-year and 10-year US Treasury (UST) yields rising by 13 and 10 bps, respectively. While market reaction to the US Federal Reserve's policy rate hike was fairly muted earlier in the month, UST sold off towards the end of June. This was triggered by hawkish rhetoric by the European Central Bank President, as well as the central bank of England and Canada, which sparked concerns of tighter monetary conditions in the developed markets. Despite higher US interest rates, however, the Philippine USD sovereign bonds held up well as tighter sovereign credit spreads boosted market returns. During the month, Moody's affirmed the sovereign credit rating at Baa2, while maintaining a stable rating outlook.

Other economic data released during the month continued to point broad resilience in the Philippine economy. The Nikkei Philippines Manufacturing Purchasing Managers' Index, or PMI, rose to 54.3 in May, up from 53.3 in April. Export growth in the Philippine also remained robust rising by 12.1% YoY in April on the back of strength of electronics and agriculture-related shipments. This was, however, slower than the 21% YoY growth seen in the previous month. Over the same period, imports unexpectedly fell by 0.1% YoY, contributing to a narrowing of trade deficit in April. Overseas remittances were also lower in April, declining by 5.2%. However, cumulative personal remittances from January-April still registered a growth of 4.7% from the same period last year.

On a gross basis, the Fund returned 1.00%, outperforming the benchmark return. Net of fees, the Fund returned 0.87%. The Fund's duration overweight contributed positively to relative return.

We continue to be concerned that the market may be under-pricing the number of rate hikes by the Federal Reserve this year. We will continue to look to trim duration closer to neutral if the opportunity arises.

# PRU LIFE U.K.

# PRUlink growth fund

(all data as at 30 June 2017 unless otherwise stated)

# **FUND DETAILS**

Launch Date 22 July 2005
Manager Eastspring Investments
(Singapore) Limited
Fund Size PHP 11.56 billion
Fund Currency Philippine Peso
Risk Classification of Diversified

Investment

Financial Year End 31<sup>st</sup> December

# **FUND FEES & CHARGES**

Annual Management Fee 2.25% p.a

# HIGHEST & LOWEST UNIT PRICE

# **ACHIEVED**

 Initial
 (22 Jul 05)
 1.00000

 Highest (13 Apr 15)
 4.21563

 Lowest (28 Oct 08)
 0.99584

# **Fund Fact Sheet**

# **June 2017**

The Fund Fact Sheet provides general information concerning the underlying funds of Pru Life UK's unit-linked policies. It is issued by Eastspring Investments (Singapore) Limited, Pru Life UK's fund manager for unit-linked policies and is not intended to serve as individual investment advice.

# **Fund Objective**

The fund seeks to optimize medium to long-term capital and income growth, with an emphasis on strong capital growth, through a greater focus of investment in shares of stocks listed in the Philippines. The fund also invests in fixed income securities, and money market instruments.

# Performance Chart 4.5 3.5 2.5 1.5 0.5 0.5 0.5

# **Performance**

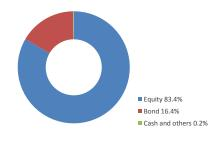
| 1-Month | Actual<br>yr-on-yr | Since        |
|---------|--------------------|--------------|
|         |                    | Inception    |
|         |                    | (annualized) |
| 0.33%   | 0.03%              | 12.39%       |

Based on unit price as of 03 Jul 2017: PhP4.04295

#### Notes:

- 1. The fund returns are net of Annual Management Charge. Past performance is not necessarily indicative of the future or likely performance of the fund.
- The Peso Bond Fund and Equity Fund have served as underlying funds of the Managed and Growth Funds prior to the funds' launch date.

## **Asset Allocation**



# **Fund Manager's Commentary**

Returns from local government bonds were positive for the month as a whole, while equities were very mildly positive (PSEi Index). Net foreign inflows stood at US\$386 million in June, with investor sentiment buoyant on a proposed tax reform and subsiding nervousness surrounding President Rodrigo Duterte. On the monetary policy front, the central bank kept policy rate steady at 3%. It also forecasts a current account deficit of US\$600m for the full year, a reversal from the earlier projected surplus of US\$800m. This would be the first current account deficit since 2002.

Since June last year, we have been highlighting the improvement in cyclical and earnings momentum globally amid a backdrop of continued monetary accommodation, which has supported Equities and Credit outperformance. As such, we have been overweight Equities as the cyclical recovery theme reasserts itself over negative geopolitical uncertainty.

However, the slowing global economic growth momentum and fading earnings optimism have increased the odds of a soft patch in economic activity over the next few months. Furthermore, the impact of the Fed's balance sheet reduction program raises monetary policy uncertainty at the margin.

We have observed over the past month, 1) The Value equity style has underperformed across most regions, 2) US yield curves are flattening due to falling inflation expectations, 3) The oil price appears to have relapsed on the downside as US inventories continue to surprise on the upside. We are monitoring these signals closely to reassess our asset allocation positions.

However, given that domestic equity valuations are less demanding compared to the past few years, coupled with positive growth momentum domestically and globally, the fund manager favours domestic equities over domestic bonds.



# PRUlink equity fund

(all data as at 30 June 2017 unless otherwise stated)

## **FUND DETAILS**

Launch Date 23 October 2007
Manager Eastspring Investments
(Singapore) Limited
Fund Size PHP 43.10 billion
Fund Currency Philippine Peso
Risk Classification of Diversified

Investment

Financial Year End 31<sup>st</sup> December

# **FUND FEES & CHARGES**

Annual Management Fee 2.25% p.a

# HIGHEST & LOWEST UNIT PRICE

# **ACHIEVED**

Initial (23 Oct 07) 1.00000 Highest (13 Apr 15) 2.50056 Lowest (28 Oct 08) 0.42505

# **Fund Fact Sheet**

# June 2017

The Fund Fact Sheet provides general information concerning the underlying funds of Pru Life UK's unit-linked policies. It is issued by Eastspring Investments (Singapore) Limited, Pru Life UK's fund manager for unit-linked policies and is not intended to serve as individual investment advice.

# **Fund Objective**

The fund seeks to optimize medium to long-term capital growth through investments in shares of stocks listed in the Philippines.



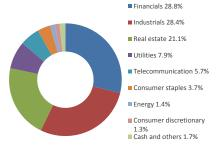
# Performance 1-Month Actual yr-on-yr Inception (annualized) 0.19% 0.90% 9.27%

Based on unit price as of 03 Jul 2017: PhP2.36426

#### Notes:

The fund returns are net of Annual Management Charge. Past performance is not necessarily indicative of the future or likely performance of the fund.

# Asset Allocation Top 5 Holdings



| TOP 5 HOIGINGS          |       |
|-------------------------|-------|
| SM INVESTMENTS          | 10.3% |
| AYALA LAND              | 8.1%  |
| SM PRIME HOLDINGS       | 7.2%  |
| BDO UNIBANK             | 6.1%  |
| JG SUMMIT HOLDINGS INC. | 5.8%  |

# **Fund Manager's Commentary**

The Philippines equity market was flat in June, with the Philippines Stock Exchange Index inching higher by 0.1% in local currency terms. Investors' sentiment was largely buoyant due to proposed tax reform and subsiding nervousness surrounding President Rodrigo Duterte.

The Peso weakened against the US dollar as 1Q17 current account slipped into a deficit equivalent to 0.4% of GDP. The central bank expects current account deficit to be US\$600 million for the full year, a reversal from the earlier projected surplus of US\$800 million. This will be the country's first annual current account deficit since 2002. On the monetary policy front, the central bank kept policy rate steady at 3%.

Inflation moderated to 3.1% YoY in May from 3.4% YoY in the previous month, with food inflation decelerating to 3.8% YoY from 4.2% YoY in April.

The overweight position in East West Banking Corp and Vista Land and Lifescapes, as well as the underweight to Petron Corp, were among the larger contributors to the Fund's relative performance in June.

East West Bank's share price extended its rally in June, rising by 10.5% on speculation that a foreign financial institution will be acquiring a stake in the bank.

Shares of Vista Land and Lifescapes rose 5.1% in June. The developer raised its 2017 residential launch target from PHP30 billion to PHP42 billion, a healthy increase from PHP26 billion worth of launches last year.

The fund's underweight position in Petron Corp helped relative performance as the company's share price corrected on the back of volatile oil prices.

The underweight to SM Investments, as well as the overweight positions in LT Group and Alliance Global Group, detracted from the Fund's relative performance in June.

Disclaimer: The views contained herein are only a general view on what may happen and Pru Life UK does not guarantee its accuracy. Established in 1996, Pru Life UK is a subsidiary of British financial services giant Prudential plc. Pru Life UK is the pioneer and current market leader of unit-linked or investment-linked life insurance products, and is one of the first life insurance companies approved to market US dollar-denominated policies in the country. Pru Life UK is a life insurance company and is not engaged in the business of selling pre-need plans. Pru Life UK and Prudential plc are not affiliated with Prudential Financial, Inc. (a US-registered company), Philippine Prudential Life Insurance Company, Prudentialife Plans, Inc. or Prudential Guarantee and Assurance, Inc. (all Philippine-registered companies). For more information about us, please visit www.prulifecuk.com.ph.

# PRUlink proactive fund

all data as at 30 June 2017 unless otherwise stated)

# **FUND DETAILS**

Launch Date 17 February 2009 Manager **Eastspring Investments** (Singapore) Limited PHP 18.58 billion **Fund Size Fund Currency** Philippine Peso Diversified

Risk Classification of Investment

Financial Year End 31<sup>st</sup> December

# **FUND FEES & CHARGES**

Annual Management Fee 2.25% p.a.

# **HIGHEST & LOWEST UNIT PRICE**

# **ACHIEVED**

Initial (17 Feb 09) 1.00000 Highest (28 Jul 16) 2.30325 Lowest (03 Mar 09) 0.99950

# Fund Fact Sheet

# June 2017

The Fund Fact Sheet provides general information concerning the underlying funds of Pru Life UK's unitlinked policies. It is issued by Eastspring Investments (Singapore) Limited, Pru Life UK's fund manager for unit-linked policies and is not intended to serve as individual investment advice.

# **Fund Objective**

The fund seeks to optimize medium to long-term capital and income growth with emphasis on dynamic asset allocation by fund managers through investment in fixed income securities, money market instruments and shares of stocks listed in the Philippines.

# **Performance Chart** 2.8 2.3 1.8

## **Performance**

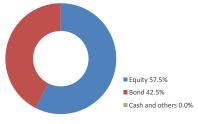
| 1-Month | Actual<br>yr-on-yr | Since<br>Inception |
|---------|--------------------|--------------------|
|         |                    | (annualized)       |
| 0.55%   | -1.34%             | 9.91%              |

Based on unit price as of 03 Jul 2017: PhP2.2069

#### Notes:

- 1. The fund returns are net of Annual Management Charge. Past performance is not necessarily indicative of the future or likely performance of the fund.
- 2. The Peso Bond Fund and Equity Fund have served as underlying funds of the Managed and Growth Funds prior to the funds'

## Asset Allocation



# **Fund Manager's Commentary**

Returns from local government bonds were positive for the month as a whole, while equities were very mildly positive (PSEi Index). Net foreign inflows stood at US\$386 million in June, with investor sentiment buoyant on a proposed tax reform and subsiding nervousness surrounding President Rodrigo Duterte. On the monetary policy front, the central bank kept policy rate steady at 3%. It also forecasts a current account deficit of US\$600m for the full year, a reversal from the earlier projected surplus of US\$800m. This would be the first current account deficit since 2002.

Since June last year, we have been highlighting the improvement in cyclical and earnings momentum globally amid a backdrop of continued monetary accommodation, which has supported Equities and Credit outperformance. As such, we have been overweight Equities as the cyclical recovery theme reasserts itself over negative geopolitical uncertainty.

However, the slowing global economic growth momentum and fading earnings optimism have increased the odds of a soft patch in economic activity over the next few months. Furthermore, the impact of the Fed's balance sheet reduction program raises monetary policy uncertainty at the margin.

We have observed over the past month, 1) The Value equity style has underperformed across most regions, 2) US yield curves are flattening due to falling inflation expectations, 3) The oil price appears to have relapsed on the downside as US inventories continue to surprise on the upside. We are monitoring these signals closely to reassess our asset allocation positions.

However, given that domestic equity valuations are less demanding compared to the past few years, coupled with positive growth momentum domestically and globally, the fund manager favours domestic equities over domestic bonds.

# PRU LIFE U.K.

# PRUlink asian local bond fund

all data as at 30 June 2017 unless otherwise stated)

# **FUND DETAILS**

Launch Date 28 January 2012
Manager Eastspring Investments
(Singapore) Limited
Fund Size USD 18.79 million
Fund Currency US Dollar
Risk Classification of Diversified

Investment

Financial Year End 31<sup>st</sup> December

# **FUND FEES & CHARGES**

Annual Management Fee 1.80% p.a

# HIGHEST & LOWEST UNIT PRICE ACHIEVED

Initial (28 Jan 12) 1.00000 Highest (09 May 13) 1.07329 Lowest (30 Sep 15) 0.90362

# **Fund Fact Sheet**

June 2017

The Fund Fact Sheet provides general information concerning the underlying funds of Pru Life UK's unit-linked policies. It is issued by Eastspring Investments (Singapore) Limited, Pru Life UK's fund manager for unit-linked policies and is not intended to serve as individual investment advice.

# **Fund Objective**

**Asset Allocation** 

The fund is structured as a feeder fund which invests in the Eastspring Investments – Asian Local Bond Fund (EI-Asian Local Bond Fund). The EI-Asian Local Bond Fund invests in a diversified portfolio consisting primarily of fixed income / debt securities issued by Asian entities or their subsidiaries. This Fund's portfolio primarily consists of securities denominated in the various Asian currencies and aims to maximize total returns through investing in fixed income or debt securities that are rated as well as unrated.



# Performance 1-Month Actual yr-on-yr yr-on-yr Inception (annualized) 0.03% 0.15% 0.26%

Based on unit price as of 03 Jul 2017: USD1.01413

#### Notes:

The fund returns are net of Annual Management Charge. Past performance is not necessarily indicative of the future or likely performance of the fund.

# Real estate management and development 5.7% Diversified finance 4.3% Real Estate Investment Trusts (REITS) 2.5% Diversified telecom 1.4% Government agency 0.9% Hotels & restaurants 0.7% Diversified industries 0.7% Cash and others 9.5%

## **Top 5 Holdings** THAILAND GOVT 4.0% 1.5% 06/17/2066 THAILAND GOVT 1.875% 1.4% 06/17/2022 KOREA TREASURY BOND 2.0% 1.3% 12/10/2017 PHILIPPINE GOVT 4.0% 1.2% 01/26/2022 THAILAND GOVT 3.650% 1.2% 12/17/2021

# **Fund Manager's Commentary**

Emerging markets marginally outperformed developed markets in June with the MSCI EM Index up 0.6%. Continued US dollar weakness contributed to performance encouraging investor inflows and extending EM returns for the year. Signs of a modest recovery in commodity prices and an improvement in risk appetite globally contributed to positive sentiment. Emerging markets interest was also buoyed by more stable economic data out of China as well as news that China 'A' stocks would be included in MSCI's Emerging Market index and the MSCI AC World Index via a two-step inclusion process in May and August 2018.

Latin American markets rose in June with Mexico outperforming reflecting the appreciation of the peso post another 25bps rate hike by the central bank, but with Brazil struggling as President Temer was indicted on corruption charges, potentially delaying his economic reform proposals.

EMEA dipped in June with MSCI Russia down 3.6%, reflecting pressure on the ruble as energy prices slumped and offsetting a positive inflation report, which said inflation was almost meeting targets set by the central bank. South Africa also disappointed with weak GDP figures sending the MSCI South Africa down 3.7% while the Qatar exchange fell sharply after several gulf states severed diplomatic ties and imposed sanctions. The MSCI Qatar was down 7.9%.



# PRUlink asia pacific equity fund

(all data as at 30 June 2017 unless otherwise stated)

# **FUND DETAILS**

Launch Date 26 February 2013

Manager Eastspring Investments
(Singapore) Limited

Fund Size USD 27.12 million

Fund Currency US Dollar

Risk Classification of Diversified

Investment

Financial Year End 31<sup>st</sup> December

# **FUND FEES & CHARGES**

Annual Management Fee 2.05% p.a

# HIGHEST & LOWEST UNIT PRICE ACHIEVED

Initial (26 Feb 13) 1.00000 Highest (05 Sep 14) 1.10429 Lowest (22 Jan 16) 0.69551

# **Fund Fact Sheet**

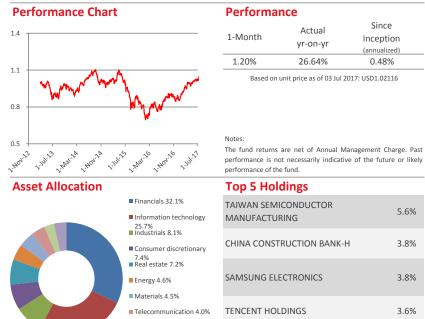
June 2017

3.2%

The Fund Fact Sheet provides general information concerning the underlying funds of Pru Life UK's unit-linked policies. It is issued by Eastspring Investments (Singapore) Limited, Pru Life UK's fund manager for unit-linked policies and is not intended to serve as individual investment advice.

# **Fund Objective**

The fund is structured as a feeder fund which invests in the Eastspring Investments – Asia Pacific Equity Fund, which aims to maximize long-term total return by investing primarily in equity and equity-related securities of companies which are incorporated, listed in or have their area of primary activity in the Asia Pacific ex-Japan Region. This fund may also invest in depository receipts including American Depositary Receipts and Global Depositary Receipts, debt securities convertible into common shares, preference shares and warrants.



AUSTRALIA AND NEW ZEALAND

BANKING GROUP

Consumer staples 2.8%

Cash and others 3.6%

# **Fund Manager's Commentary**

Global stockmarkets returned modest gains in June, maintaining the momentum seen since the start of the year, however, a bond market sell off triggered by the hawkish tones of several central banks, and pressure on energy and technology stocks dampened returns. Nevertheless, on the whole, global sentiment remained positive for equities.

Among political developments, in the US, senate Republicans failed to pass a healthcare reform bill, putting in jeopardy the timetable for tax reform, while in the UK, Prime Minister Teresa May lost her parliamentary majority in a snap general election. Meanwhile, a diplomatic crisis erupted in the gulf as four Arab countries led by Saudi Arabia broke diplomatic ties with Qatar and imposed a trade ban, accusing the gas-rich state of maintaining close relations with Iran.

In the markets, the MSCI Asia Pacific ex Japan index gained 1.9% in US dollar terms in June, giving the index a 19.9% return year to date. China, Taiwan, Australia and New Zealand led the gains with the Philippine, Malaysia and India markets underperforming to show small falls.

Asian equities outperformed other EM markets with the MSCI China index adding 2.4% after news MSCI would include China stocks in its key Emerging Market index for the first time. Tech-heavy Taiwan also gained in US\$ terms while Korea advanced on continuing optimism of chaebol reform.

Indian markets were subdued ahead of the imposition of Goods and Services Tax across the country on 1 July with the MSCI India index down 0.8%. The market became concerned on the impact of the tax on second- and third-quarter results with Public Sector Banking stocks leading the declines on further news of a new set of farm loan waivers.

Australian markets were boosted by the recovery in commodity prices toward the end of the month as well as a recovery in banking stocks that had suffered in the wake of a new bank levy introduced in May. The local currency denominated ASX was down slightly, however, the MSCI Australia index rose 2.9% in US\$ terms basis post a rise in the Aussie dollar.

# Cont. Fund Manager's Commentary on PRUlink asia pacific equity fund

Catcher, the Taiwan-based casing manufacturer that supplies to Apple for its iphones, reached 18-month highs after saying revenue had returned to growth after falling for two months in a row. We like the company's cash generative balance sheet and efficient operating model which is delivering high margins. We believe the company remains attractively valued offering further upside from here.

Hon Hai, the Taiwanese electronics equipment manufacturer also known as Foxconn Technology, was a contributor after its stock accelerated on news that it was out of the running to buy Toshiba's chip unit in Japan. Investors feared it would pay too much for the asset. We remain positive on the company's dominant competitive positioning and modest valuation.

Whitehaven Coal bounced back strongly in June from profit taking in May and contributed to the fund over the month as buyers returned. The company's restructuring programme is now paying dividends as the model is now extremely cash generative and we remain positive on the company to deliver free cashflow at an attractive valuation.

Shares of Australia's flagship carrier Qantas continued to contribute in June with the stock reaching seven-year highs, supported again by a combination of lower fuel prices and improving sentiment. Since its low at the end of 2013, the stock has benefitted from its cost cutting program, increased Chinese tourists numbers flying domestically in Australia and a fleet renewal programme. We continue to view the stock as attractively valued relative to its sustainable earnings.

Detracting from performance were a number of stocks in which the fund has no existing holding or is underweight in. Alibaba is one; the company guided the market to between 45% and 49% revenue growth, far outstripping expectations by the market, which rewarded the stock with a 15% rise. We have not owned the stock due to its extremely elevated valuation.

Hyundai Motor Company detracted from performance with the stock down 2% at the end of a volatile month that saw a product recall of its successful Sonata car in the US and a month after the company announced a 31% drop in first quarter profits. We maintain our overweight position as we believe valuation remains compelling on a medium-term basis.

Indian public infrastructure finance company Rural Electrification Corp (REC) witnessed a decline in its stock price through June, triggered by profit booking post its recent quarterly earnings release. REC's stock price gained more than 70% between January and May 2017. We see further upside potential given its current valuation.

Indiabulls Housing Finance, the New Delhi mortgage lender was effected by some negative sentiment related to regulations on Indian banking companies, which we think are less relevant to it but its share price was negatively impacted as investors sought to take some profits. Its valuations remain attractive.

During the month, we added to our existing position in Tingyi Holdings among others, while we also trimmed holdings in Qantas and Dongfeng Motor Group in China.

As a region, valuations across Asia Pacific ex Japan remain below historical averages. Asian equities remain cheap relative to their long term averages and relative to developed markets of the West. Investing at these valuations has historically been an attractive entry point. We are now seeing improving economic growth supported by a pickup in earnings delivery across Asia, which has been driving improving sentiment for the region's shares.

Investors have ignored the price they are paying for certainty and quality for the last few years creating a huge valuation anomaly within Asian equity markets between value and quality. We have positioned the Fund to exploit this anomaly and have seen more attractively valued cyclical companies outperform over the last year.



# PRUlink global emerging markets dynamic fund

(all data as at 30 June 2017 unless otherwise stated)

# **FUND DETAILS**

Launch Date 01 April 2014
Manager Eastspring Investments
(Singapore) Limited
Fund Size USD 14.66 million
Fund Currency US Dollar
Risk Classification of Diversified

Investment

Financial Year End 31<sup>st</sup> December

# **FUND FEES & CHARGES**

Annual Management Fee 2.05% p.a.

# HIGHEST & LOWEST UNIT PRICE ACHIEVED

Initial (01 Apr 14) 1.00000 Highest (04 Sep 14) 1.10986 Lowest (22 Jan 16) 0.63696

# **Fund Fact Sheet**

June 2017

The Fund Fact Sheet provides general information concerning the underlying funds of Pru Life UK's unit-linked policies. It is issued by Eastspring Investments (Singapore) Limited, Pru Life UK's fund manager for unit-linked policies and is not intended to serve as individual investment advice.

# **Fund Objective**

The fund is structured as a feeder fund which invests in the Eastspring Investments – Global Emerging Markets Dynamic Fund, which aims to generate long-term capital growth through a concentrated portfolio of equities, equity-related securities and bonds. This fund will invest primarily in securities of companies which are incorporated, or listed in, or operating principally from, or carrying on significant business in, or derive substantial revenue from, or whose subsidiaries, related or associated corporations derive substantial revenue from the emerging markets worldwide. This fund may also invest in depository receipts including American Depositary Receipts and Global Depositary Receipts, preference shares and warrants.

# 

# Performance 1-Month Actual yr-on-yr | Inception (annualized) -0.85% 18.84% -0.94%

Based on unit price as of 03 Jul 2017: USD0.96984

### Notes:

NASPERS LIMITED N

The fund returns are net of Annual Management Charge. Past performance is not necessarily indicative of the future or likely performance of the fund.

# Asset Allocation Financials 28.9% Information technology 19.9% Consumer discretionary 14.6% Industrials 9.2% Consumer staples 6.3% Energy 6.2% Materials 4.1% Telecommunication 3.7% IND & COMM BK OF

Real estate 2.9%

Cash and others 4.2%

# TAIWAN SEMICONDUCTOR MANUFACTURING BAIDU INC - SPON ADR 3.6% CHINA CONSTRUCTION BANK-H 3.5% IND & COMM BK OF CHINA-H 3.2%

3.1%

# **Fund Manager's Commentary**

Emerging markets marginally outperformed developed markets in June with the MSCI EM Index up 0.6%. Continued US dollar weakness contributed to performance encouraging investor inflows and extending EM returns for the year. Signs of a modest recovery in commodity prices and an improvement in risk appetite globally contributed to positive sentiment. Emerging markets interest was also buoyed by more stable economic data out of China as well as news that China 'A' stocks would be included in MSCI's Emerging Market index and the MSCI AC World Index via a two-step inclusion process in May and August 2018.

Latin America markets rose in June with Mexico outperforming reflecting the appreciation of the peso post another 25bps rate hike by the central bank, but with Brazil struggling as President Temer was indicted on corruption charges, potentially delaying his economic reform proposals.

EMEA dipped in June with MSCI Russia down 3.6% reflecting pressure on the ruble as energy prices slumped and offsetting a positive inflation report which said inflation was almost meeting targets set by the central bank. South Africa also disappointed with weak GDP figures sending the MSCI South Africa down 3.7% while the Qatar exchange fell sharply after several gulf states severed diplomatic ties and imposed sanctions. The MSCI Qatar was down 7.9%.

Month-to-date, exposure to OHL Mexico, LG Display and Hana Financial Group helped portfolio returns.

OHL Mexico is a Mexico-based company engaged in the management of transport and airport infrastructure receiving utility-like steady income streams. Regulatory uncertainty and the impact of Trump's negative rhetoric on Mexico led to underperformance of the stock which had enabled us to add to this position. The announcement in June of a tender offer for minority shareholders to delist the company was well received by the market although the tender offer price it is well below our valuation target.

# Cont. Fund Manager's Commentary on

LG Display is a manufacturer of display panels for electronic products. Riding the global upswing in electronic products and a more favourable business environment, the stock has risen over the month. In our opinion, valuations are attractive and we maintain confidence in the company's strategy to grow its organic light-emitting diode (OLED) business.

Hana Financial Group is a financial services provider based in Korea. Over the month, the stock rose in tandem with a surging Korean equity market. The bank continues to deliver strong operational results and still trades at attractive valuations relative to sustainable earnings.

Month-to-date, not owning Alibaba Group and overweighting Estacio Participacoes and JBS negatively impacted relative performance.

Alibaba Group Holding Limited is a Chinese e-commerce company that provides consumer-to-consumer, business-to-consumer and business-to-business sales services via web portals. The company's share price rallied on improving guidance from the company. We think that the company's stock is overvalued and do not hold a position in the stock.

Estacio Participacoes provides continuing education primarily to adults across Brazil. The company has been an acquisition target of its peer Kroton. Over the month the acquisition was blocked by the anti-trust agency CADE in what appears to be a politically motivated decision. We remain positive on the stock given its attractive valuation and earnings potential.

JBS is a Brazilian based global player in food processing (chicken, beef and pork). The stock is a long term holding which we added to on weakness around the Lava Jato scandal. Following the news announced in May that executives had been involved in bribery the stock price has fallen. While sentiment is weak operationally the company appears to be robust and valuations appear very attractive relative to sustainable earnings.

During the month, the Fund took profits and sold out of Samsung Electronics and its position in LG Display was trimmed on outperformance. Having reviewed the stock, the Fund added to Fubon Financial Holdings due to increasingly attractive valuations on the back of a short term price correction.

Global Emerging Market equities remain cheap relative to history and relative to developed markets. We believe the macro and geopolitical risks confronting emerging countries, including US monetary and fiscal policy, a slowdown in Chinese growth and lower commodity prices, are well priced by the market, as a result GEM equities still trade at a significant discount to history.

With developed markets priced expensively as earnings and margins stutter, the strong valuation signal across GEM equity markets combined with early signs of earnings and margins improvement is likely to provide some support for returns from here. The valuation gap between cheap and expensive stocks within the emerging market equity universe also remains high and we continue to find opportunities to buy shares in companies we have identified as fundamentally mispriced.



# PRUlink cash flow fund

all data as at 30 June 2017 unless otherwise stated)

# **FUND DETAILS**

Launch Date 17 November 2014

Manager Eastspring Investments

(Singapore) Limited

(Singapore) Limited

Fund Size USD 0.11 billion
Fund Currency US Dollar
Risk Classification of Diversified

Investment

Financial Year End 31<sup>st</sup> December

# **FUND FEES & CHARGES**

Annual Management Fee 1.95% p.a.

# HIGHEST & LOWEST UNIT PRICE ACHIEVED

Initial (17 Nov 14) 1.00000 Highest (29 Apr 15) 1.01016 Lowest (15 Feb 16) 0.86352

# **Fund Fact Sheet**

**June 2017** 

The Fund Fact Sheet provides general information concerning the underlying funds of Pru Life UK's unit-linked policies. It is issued by Eastspring Investments (Singapore) Limited, Pru Life UK's fund manager for unit-linked policies and is not intended to serve as individual investment advice.

# **Fund Objective**

The fund seeks to provide investors with regular payout by investing in a diversified portfolio consisting primarily of high yield bonds and other fixed income/debt securities denominated in US dollars, issued in the US market rated below BBB-, as well as fixed income/debt securities issued by Asian entities or their subsidiaries. The Fund may in addition, at the Fund Manager's discretion, invest up to twenty percent (20%) of its assets in dividend yielding equities.



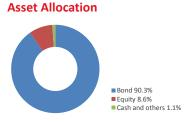
# Performance

| 1-Month Actual | Inception    |
|----------------|--------------|
| yr-on-yr       | (annualized) |
| -0.83% 3.78%   | -1.38%       |

Based on unit price as of 03 Jul 2017: USD0.96418

### Notes:

The fund returns are net of Annual Management Charge. Past performance is not necessarily indicative of the future or likely performance of the fund.



# Top 5 Holdings

| ESIN-US HY BD D         | 53.5% |
|-------------------------|-------|
| ESIN-ASIAN BD D         | 36.8% |
| ESIN-WORLD VALUE EQ D   | 4.8%  |
| ESIN-ASIAN EQUITY INC D | 3.9%  |
| CASH                    | 1.1%  |

# **Fund Manager's Commentary**

Global stock markets returned modest gains in June, maintaining the momentum seen since the start of the year. A bond market sell off triggered by the hawkish tones of several central banks, and pressure on energy and technology stocks dampened returns however. Nevertheless, on the whole, global sentiment remained positive for equities. Among political developments, in the US, senate Republicans failed to pass a healthcare reform bill, putting in jeopardy the timetable for tax reform, while in the UK, Prime Minister Theresa May lost her parliamentary majority in a snap general election. Meanwhile, a diplomatic crisis erupted in the gulf as four Arab countries led by Saudi Arabia broke diplomatic ties with Qatar and imposed a trade ban, accusing the gas-rich state of maintaining close relations with Iran.

Asian equities outperformed relative to global equities during the month, benefiting from improving data for the Chinese economy and the announcement that MSCI would include mainland Chinese shares in its indices for the first time. Tech-heavy Taiwan also gained in US\$ terms while Korea advanced on continuing optimism of chaebol reform. European equities declined mildly for the month as a whole after comments from European Central Bank President Mario Draghi were interpreted to mean that economic stimulus measures could soon be withdrawn. For fixed income assets, returns were muted off the back of the prospect of further tightening of monetary policy. Long duration US Treasuries, however, performed well despite the Fed's rate hike in June. Subdued inflation and anticipation of a predictable unwind of the Fed's balance sheet contributed to the outperformance of the asset class.

Since June last year, we have been highlighting the improvement in cyclical and earnings momentum globally amid a backdrop of continued monetary accommodation which has supported Equities and Credit outperformance. As such, we have been overweight Equities as the cyclical recovery theme reasserts itself over negative geopolitical uncertainty.

However, the slowing global economic growth momentum and fading earnings optimism have increased the odds of a soft patch in economic activity over the next few months. Furthermore, the impact of the Fed's balance sheet reduction program raises monetary policy uncertainty at the margin.

We have observed over the past month, 1) The Value equity style has underperformed across most regions, 2) US yield curves are flattening due to falling inflation expectations, 3) The oil price appears to have relapsed on the downside as US inventories continue to surprise on the upside. We are monitoring these signals closely to reassess our asset allocation positions.

| Daklete: The seconstate of lemmer wirths paper vision with length general with kild beyong generally a state of background and a state of the secons of the second of the  | Cont. Fund Manager's Commentary on PRUlink cash flow fund As such, the manager has brought the fund towards a more neutral asset allocation. As at the end of the month it remains overweight equities and US High Yield credit and underweight Asian bonds. |
|--|--|
|  |  |
|  |  |
|  |  |
|  |  |
|  |  |
|  |  |
|  |  |
|  |  |
|  |  |
|  |  |
| Delaying the page of program of the control species of the fill of the control control in the control of the co |  |
| Displayer: The stress provided began or any supervision and supervision for the first first first from the street supervision for the first first from the street supervision for the first first first from the street supervision for the first first from the street supervision for the first first first from the street supervision for the first first from the street supervision for the street superv |  |
| Distance: The wines conducted began or and a general wing ground at many factors and for the first the form of the conducted by the first the |  |
| Dictioners: The issues cital dispell leaving are not a general view on what may begin an end may be if if if if if the not expected its arrange of facilitization in 9000. On the UV is a subsidiary of ficilities fearant to mixture of the content o |  |
| Discharger The views (registered from page and to a perioral view on what they beginned the life HK free new numericle its arrivative. Establishment in 1995; No. 178 W. S. autheiditure of British Encounter encounter of the destablishment in 1995; No. 178 W. S. autheiditure of British Encounter encounter of the destablishment in 1995; No. 178 W. S. autheiditure of British Encounter encounter of the destablishment in 1995; No. 178 W. S. autheiditure of British Encounter encounter of the destablishment in 1995; No. 178 W. S. autheiditure of British Encounter encounter of the destablishment in 1995; No. 178 W. S. autheiditure of British Encounter encounter of the destablishment in 1995; No. 178 W. S. autheiditure of British Encounter encounter of the destablishment in 1995; No. 178 W. S. autheiditure of British Encounter encounter of the destablishment in 1995; No. 178 W. S. autheiditure of British Encounter encounter of the destablishment in 1995; No. 178 W. S. autheiditure of British Encounter encounter of the destablishment in 1995; No. 178 W. S. autheiditure of British Encounter encounter of the destablishment in 1995; No. 178 W. S. autheiditure of British Encounter encounter of the destablishment in 1995; No. 178 W. S. autheiditure of British Encounter encounter of the destablishment in 1995; No. 178 W. S. autheiditure of British Encounter encounter of the destablishment in 1995; No. 178 W. S. autheiditure of British Encounter encounter of the destablishment in 1995; No. 178 W. S. autheiditure of British Encounter encounter of the destablishment in 1995; No. 178 W. S. autheiditure of British Encounter encounter of the destablishment in 1995; No. 178 W. S. autheiditure of British Encounter encounter of the 1995; No. 178 W. S. autheiditure of British Encounter encounter of the 1995; No. 178 W. S. autheiditure of British Encounter encounter of the 1995; No. 178 W. S. autheiditure of British Encounter encounter of the 1995; No. 178 W. S. autheiditure of the 1995; No. 178 W. S. autheiditure of the 1995; No. 178 W.  |  |
| Distallaged: The views contained berein are order a separat view on market may beginn and first. The life for the content of t |  |
| Distributed: The videos contained became are only a separal video on what may began and first life fit does not excent be the coverage. Established to 1906, but life 18% a subdiction of British Reservit condornel when the extensive containing the |  |
| Disclaimer: The views contained fereig are only a general view on what may happen and the III for one experience its accountry. Established in 1995, the III is a warking and forficin forger of the foreign deposition.   |  |
| Discisioned: The views contained herein are only a geograph view on what may happen and thrull fit foes our experience its arrangery. Established in 1996, the life is a wateriation of finish financial resource of the finish finish financial resource of the finish finis |  |
| Disclaimer: The views contained herein are only a general view on what may hoppen and the LHF free one suprantee its presence of the presence of the LHF is a substitute of British Risparch's notices of the RHF is a substitute of the RHF  |  |
| Disclaimor: The views contained herein are only a general view on what may happen and the LHE for these one expressions for adults have in 1996. Dry LHE LHE is a substitution of Burlish Risage-M-Annabean when Resident  |  |
| Disclaimer: The views contained therein are only a general view on what may happen and Prot I fe II if does not experience for shallocked in 1996. Prot I fe II if it is a subdiction of fifthish financial rendered entered in the control of the con |  |
| Disclaimer: The views contained birein are only a several view on what may happen and Proj. If is III for one respectate its arrangen; Fatablished in 1996, Proj. If is III is a subdiction of lightich financial container and Proj. If is III for one respectate its arrangen; Fatablished in 1996, Proj. If is III is a subdiction of lightich financial container.   |  |
| Disclaimer. The views contained berein are only a general view on what may happen and the LIK does not experative its arrange. Established in 1996, the LIK is a subsidiary of British financial equipment of the Content of British financial equipment of British financial e |  |
| Dischainer. The views contained herein are only a general view on what may happen and firs life II Kirdes not engaged its accuracy. Established in 1906, Des Life II Kir a subdistance of Bottoh financial remarked.   |  |
| Dischaimer: The views contained herein are noted a general view on what may hannen and Pro Life LIK does not encarated its accuracy. Established in 1996, Pro Life LIK is a substitizance of Birtick Engage's Longico.   |  |
| Dischaimer: The views contained therein are notive a general view on what may bangen and Pro Life LIX does not encourage. Established in 1996, Pro Life LIX is a substitution of Bittish financial views foundation.   |  |
| Dischimer: The views contained herein are only a general view on what may happen and Pou Life LIK does not expand to its accuracy. Established in 1995, Pou Life LIK is a subsidiary of British financial constant areas Pourlants.  |  |
| Disclaimer: The views contained herein are only a general view on what may happen and Poi. Life LIK fook out guarantee its accuracy. Established in 1996, Poi. Life LIK is a subsidiary of British financial consider eight Production.  |  |
| Distalliner: The views contained herein are only a general view on what may happen and Pru Life LIK does not equarantee its accuracy. Established in 1995, Pru Life LIK is a cultidiary of British financial consider grient Production.   |  |
| Disclaimer: The views contained herein are only a general view on what may happen and Pru Life LIK fines and guarantee its accuracy. Established in 1995, Pru Life LIK is a subsidiary of British Brancist consider given the views contained herein are only a general view on what may happen and Pru Life LIK fines and guarantee its accuracy. Established in 1995, Pru Life LIK is a subsidiary of British Brancist consider given the views contained herein are only a general view on what may happen and Pru Life LIK fines and guarantee its accuracy. Established in 1995, Pru Life LIK is a subsidiary of British Brancist consider given the views contained herein are only a general view on what may happen and Pru Life LIK fines and guarantee its accuracy.   |  |
| Distalaimer: The views contained herein are only a general view on what may happen and Pru Life III does not guarantee its accuracy. Established in 1996, Pru Life III is a subsidiary of British financial consider sizes the density.  |  |
| Disclaimer: The views contained herein are only a general view on what may begone and Pru Life LIK does not guarantee its accuracy. Established in 1996, Pru Life LIK is a subsidiary of British financial requires given the production.  |  |
| Disclaimer: The views contained herein are only a general view on what may happen and Pru Life LIK does not guarantee its accuracy. Established in 1996, Pru Life LIK is a subsidiary of British financial conformation.   |  |
| Disclaimer: The views contained herein are only a general view on what may happen and Pru Life LIK does not guarantee its accuracy. Established in 1996, Dru Life LIK is a subsidiary of British financial conings giant Prudontia   |  |
| Disclaimer: The views contained herein are only a general view on what may happen and Pru Life LIK does not guarantee its accuracy. Established in 1996, Pru Life LIK is a subsidiary of British financial consister gives Prudostia   |  |
| Disclaimer: The views contained herein are only a general view on what may happen and Pru Life LIK does not guarantee its accuracy. Established in 1996, Pru Life LIK is a subsidiary of British financial consider givet Prudostia  |  |
| Disclaimer: The views contained herein are only a general view on what may happen and Pru Life LIK does not guarantee its accuracy. Established in 1996, Pru Life LIK is a subsidiary of British financial covince giant Prudostia   |  |
| Disclaimer: The views contained herein are only a general view on what may happen and Pru Life LIK does not guarantee its accuracy. Established in 1996, Pru Life LIK is a subsidiary of British financial covince giant Prudostia   |  |
| Disclaimer: The views contained herein are only a general view on what may happen and Pru Life LIK does not guarantee its accuracy. Established in 1996, Pru Life LIK is a subsidiary of British financial covince giant Prudostia   |  |
| Disclaimer: The views contained herein are only a general view on what may happen and Pru Life LIK does not guarantee its accuracy. Established in 1996, Pru Life LIK is a subsidiary of British financial covince giant Prudostia   |  |
| Disclaimer: The views contained herein are only a general view on what may happen and Pru Life LIK does not guarantee its accuracy. Established in 1996, Pru Life LIK is a subsidiary of British financial covince giant Prudostia   |  |
| Disclaimer: The views contained herein are only a general view on what may happen and Pru Life LIK does not guarantee its accuracy. Established in 1996, Pru Life LIK is a subsidiary of British financial covince giant Prudostia   |  |
| Disclaimer: The views contained herein are only a general view on what may happen and Pru Life LIK does not guarantee its accuracy. Established in 1996, Pru Life LIK is a subsidiary of British financial covince giant Prudostia   |  |
| Disclaimer: The views contained herein are only a general view on what may happen and Pru Life LIK does not guarantee its accuracy. Established in 1996, Pru Life LIK is a subsidiary of British financial covince giant Prudostia   |  |
| Disclaimer: The views contained herein are only a general view on what may happen and Pru Life LIK does not guarantee its accuracy. Established in 1996. Pru Life LIK is a subsidiary of British financial sources giant Prudentia.  |  |
| Disclaimer: The views contained herein are only a general view on what may happen and Pru Life LIK does not guarantee its accuracy. Established in 1996, Pru Life LIK is a subsidiary of British financial covince giant Prudostia   |  |
|  | Disclaimer: The views contained herein are only a general view on what may happen and Pru Life LIK does not guarantee its accuracy. Established in 1906. Pru Life LIK is a subsidiary of British financial consider giant Prudenti-                          |